



# WEDNESDAY MORNING JUNE 21, 2023 LIVESTOCK REPORT

Chris Lehner, Senior Livestock Analyst | 312.242.7942 | chris.lehner@admis.com

# **CATTLE**

JUNE 20, 2023	127,000
WEEK AGO	126,000
YEAR AGO	128,000
WEEK TO DATE	253,000
SAME PERIOD LAST WEEK	248,,000
SAME PERIOD LAST YEAR (ACT)	249,000

BOXED BEEF 2:00 PM	CHOICE	SELECT
CURRENT CUTOUT VALUES:	336.91	307.93
CHANGE FROM PRIOR DAY:	(3.23)	(2.83)
CHOICE/SELECT SPREAD:	28.	98
TOTAL LOAD COUNT (CUTS, TRIMMINGS, GRINDS)	12	21

5 DAY SIMPLE AVERAGE: 340.47 310.01

\_\_\_\_\_

CME BOXED BEEF INDEX ON 06/19/2023 WAS 331.48 UP .78 FROM PREVIOUS DAY

\_\_\_\_\_

PRIMAL RIB	522.03	433.72
PRIMAL CHUCK	258.51	257.47
PRIMAL ROUND	251.02	251.17
PRIMAL LOIN	491.76	412.85
PRIMAL BRISKET	275.77	254.60
PRIMAL SHORT PLATE	265.75	265.75
PRIMAL FLANK	230.89	206.49

ADMIS.com | 312.242.7000 | Chicago | New York | London | Hong Kong | Singapore | Taipei | Shanghai

2:00 PM JUNE 19, 2023		
PRIMAL RIB	523.11	431.40
PRIMAL CHUCK	265.78	263.59
PRIMAL ROUND	255.32	256.00
PRIMAL LOIN	491.04	412.37
PRIMAL BRISKET	275.94	255.75
PRIMAL SHORT PLATE	268.06	268.06
PRIMAL FLANK	230.24	209.25

\_\_\_\_\_

### LOAD COUNT AND CUTOUT VALUE SUMMARY

Date	Choice	Select	Trim	Grinds	Total	600-900	600-900
06/19	64	18	4	15	101	340.14	310.76
06/16	40	13	9	13	74	343.09	<b>310.95 FRIDAY</b>
06/15	54	22	0	7	83	342.07	309.58
06/14	54	26	4	13	97	339.06	309.26
06/13	63	33	25	16	137	337.99	309.48

\_\_\_\_\_

**National Boxed Beef Cuts - Negotiated Sales** 

FOB Plant basis negotiated sales for delivery within 0-21 day period. Prior days sales after 1:30pm are included.

Choice Cuts 77.86 loads 3,114,264 pounds Select Cuts 24.65 loads 986,071 pounds Trimmings 10.75 loads 429,921 pounds Ground Beef 8.01 loads 320,525 pounds

\_\_\_\_\_

**JUNE 2023 LIVE CATTLE DELIVERIES** 

DELIVERY NOTICE SERVED – JUNE 2023 - LIVE CATTLE DATE O6/20/23 SETTLEMENT: \$177.12 OLDEST LONG – 01/10/23 \$157.50

**0 DELIVERIES** 

FIRM # FIRM NAME DEL REC

YARD LOCATION

\_\_\_\_\_

**USDA LIVESTOCK REPORTS JUNE 2023 REPORTS** 

CATTLE ON FEED REPORT - FRIDAY, JUNE 23, 2023 - 2:00PM CENTRAL TIME

COLD STORAGE REPORT - FRIDAY, JUNE 23, 2023 - 2:00PM CENTRAL TIME HOGS AND PIGS REPORT - THURSDAY JUNE 29, 2023 - 2:00PM CENTRAL TIME

ADMIS.com | 312.242.7000 | Chicago | New York | London | Hong Kong | Singapore | Taipei | Shanghai

\_\_\_\_\_

### U.S. May cattle placements seen up 1.7% from year before -analysts

	Range	Average	Million head
On feed June 1	96-96.9	96.6	11.438
Placements in May	100.1-103.6	101.7	1.896
Marketings in May	101-102	101.6	1.945

\_\_\_\_\_

### **WEEKLY FUTURES PRICE CHANGE**

	06/16/2023	06/23/2023
JUNE 2023 LIVE CATTLE	178.35	
AUGUST 2023 LIVE CATTLE	171.72	
OCTOBER 2023 LIVE CATTLE	175.35	
DECEMBER 2023 LIVE CATTLE	179.10	
FEBRUARY 2023 LIVE CATTLE	182.80	
APRIL 2024 LIVE CATTLE	185.30	

\_\_\_\_\_

Last week kill was 634,000, up 18,000 above the past week, higher than kill has been over the past 3 weeks. Cash cattle prices were down and cash showlist sales in the Southwest very light with packers taking contract cattle and their own cattle as many feedlot managers passed \$182.00.

\_\_\_\_\_

Choice boxed beef prices dropped Monday and again on Tuesday. Tuesday's Choice price, \$336.91, is below the 5 day simple average price, \$340.47, often an early indication that boxed beef prices will move down. If beef prices continue lower, packers likely will use it to lower cash cattle prices following the drop in cash cattle prices last week. Beef is going into the time of the year where beef roasts are replaced with quick cooking recipes that don't heat up kitchens.

From August into 2024 traders are bear spreading. The past two COF reports have anticipated placements higher and more cattle this summer.

\_\_\_\_\_

Tuesday June 2023 Live Cattle settled at \$177.12 and the 5 day negotiated price as of Friday was \$184.78 with a difference of \$7.66.

\_\_\_\_\_\_

BEEF NET EXPORTS FOR WEEK ENDING JUNE 8, 2023 WERE 12,800 MT, the same as the previous week China was the biggest buyer taking 4700 MT, followed by Japan with 3200 MT and Mexico taking 1800 MT.

## ADMIS.com | 312.242.7000 | Chicago | New York | London | Hong Kong | Singapore | Taipei | Shanghai

Week Ending June 1, 2023 12,800 MT Week Ending May 25 , 2023 18,100 MT Week Ending May 18 , 2023 18,300 MT Week Ending May 11, 2023 17,400 MT Week Ending May 4, 2023 16,100MT

\_\_\_\_\_\_

### NATIONAL WEEKLY FED CATTLE COMPREHENSIVE REPORT JUNE 13, 2023

As of June 13, 2023 dressed steer and heifer carcasses averaged 854.6 pounds down .9 pound from previous week at 855.5 pounds and 2.0 pounds over a year ago. The grading percent as of 6/13/23 was 81.4 % compared to previous week at 81.9%. A year ago the grade percent was 80.3%. https://www.ams.usda.gov/mnreports/ams\_2700.pdf

\*\*\*NATIONAL DAILY DIRECT CATTLE 06/20/23
5 DAY ACCUMULATED WEIGHTED AVG

WEIGHT PRICE HEAD

LIVE STEER: 1419 \$184.78 22,525 LIVE HEIFER: 1286 \$184.32 9,319 DRESSED STEER 929 \$296.06 11,332 DRESSED HEIFER: 836 \$295.23 3,142

\_\_\_\_\_\_

USDA POSTED SUMMARY CATTLE PRICES ON 06/20/2023 STEER AND HEIFERS

- IA/MN CASH FOB 184.00 ON 110 STEERS WEIGHING 1585 POUNDS DRESSED DELIVERED NO REPORTABLE TRADE
- NE CASH FOB NO REPORTABLE TRADE DRESSED – NO REPORTABLE TRADE
- KS CASH 186.00 MIXED LOAD ON 726 HEAD WEIGHING 1425 POUNDS DRESSED NO REPORTABLE TRADE

TX/OK/NM CASH – NO REPORTABLE TRADE

DRESSED – NO REPORTABLE TRADE

CO - \*\*NOT REPORTED DUE TO CONFIDENTIALITY\*\*

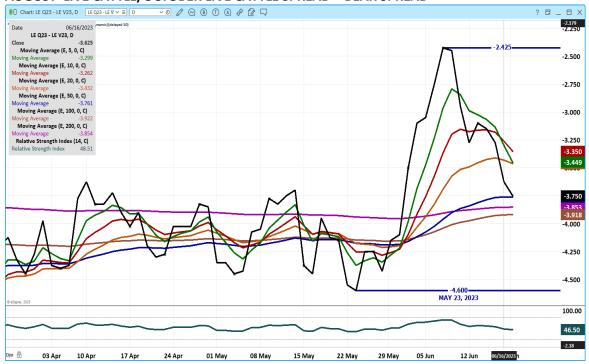
\_\_\_\_\_

## ADMIS.com | 312.242.7000 | Chicago | New York | London | Hong Kong | Singapore | Taipei | Shanghai

# AUGUST LIVE CATTLE/AUGUST LEAN HOG SPREAD – CATTLE LOSING TO HOGS WITH BEEF PRICES HIGH AND PORK COMPARED TO BEEF CHEAP.

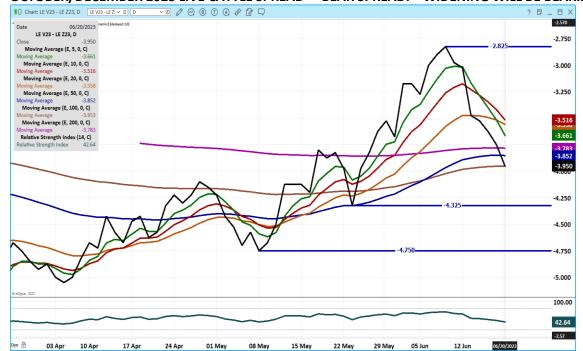


### AUGUST LIVE CATTLE/OCTOBER LIVE CATTLE SPREAD - BEAR SPREAD



# ADMIS.com | 312.242.7000 | Chicago | New York | London | Hong Kong | Singapore | Taipei | Shanghai

## OCTOBER/DECEMBER 2023 LIVE CATTLE SPREAD - BEAR SPREAD. WIDENING WILL BE BEARISH

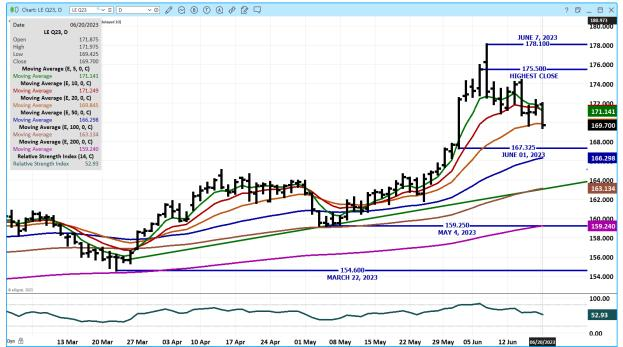


#### JUNE 2023 LIVE CATTLE - VOLUME AT 1317 OPEN INTEREST AT 4645



# ADMIS.com | 312.242.7000 | Chicago | New York | London | Hong Kong | Singapore | Taipei | Shanghai

#### AUGUST 2023 LIVE CATTLE - VOLUME AT 24014 CLOSED BELOW 20 DAY. NEXT SUPPORT AT 166.30



# OCTOBER 2023 LIVE CATTLE - THE 20 DAY AVERAGE IS SUPPORT NEXT SUPPORT AT 170.05 RESISTANCE AT 174.60 TO 177.75



## ADMIS.com | 312.242.7000 | Chicago | New York | London | Hong Kong | Singapore | Taipei | Shanghai

# **FEEDER CATTLE**

CME FEEDER INDEX ON 06/19/2023 WAS 222.68 DOWN 1.18 FROM PREVIOUS DAY -AUGUST 2023 FEEDER CATTLE FUTURES SETTLED ON 06/20/2023 AT \$232.15

\_\_\_\_\_

#### WEEKLY FUTURES PRICE CHANGE

	06/09/2023	06/16/2023
AUGUST 2023 FEEDER CATTLE	234.92	
<b>SEPTEMBER 2023 FEEDER CATTLE</b>	238.17	
OCTOBER 2023 FEEDER CATTLE	240.30	
<b>NOVEMBER 2023 FEEDER CATTLE</b>	241.30	
JANUARY 2024 FEEDER CATTLE	240.70	
MARCH 2024 FEEDER CATTLE	241.00	
APRIL 2024 FEEDER CATTLE	243.77	
MAY 2024 FEEDER CATTLE	245.22	

MAY 2024 FEEDER CATTLE HIGHEST FEEDER CATTLE FUTURES CLOSE \$253.17 JUNE 6, 2023 MAY 2024 FEEDER CATTLE HIGHEST FEEDER CATTLE FUTURES PRICE \$245.60 JUNE 7, 2023 \_\_\_\_\_

NATIONAL FEEDER & STOCKER CATTLE SUMMARY - WEEK ENDING 06/17/2023

RECEIPTS:	<b>AUCTIONS</b>	DIRECT	VIDEO/INTERNET	TOTAL
THIS WEEK:	177,000	25,300	28,100	230,400
LAST WEEK:	187,800	38,400	73,400	299,600
YEAR AGO:	117,300	20,600	72,200	210,100

COMPARED TO LAST WEEK, STEERS AND HEIFERS SOLD MIXED; 3.00 LOWER TO 2.00 HIGHER. DEMAND WAS STILL REPORTED AS MODERATE TO GOOD. EARLY WEEK THERE WAS SOME UNEVENNESS AND SIDEWAYS MOVEMENT, BUT PRESSURE INCREASED AND AS THE WEEK PROGRESSED IT WAS UNDENIABLE THAT THE CALF MARKET WAS UNDOUBTEDLY LOWER. THE SUPPLY OF FEEDERS WAS MODERATE STILL MUCH ABOVE SEASONAL AVERAGES BUT NOT AS HEAVY AS LAST WEEK. MANY BUYERS REPORTED THAT ORDERS WERE STILL PRESENT BUT AT THE CURRENT PRICE LEVELS THERE IS JUST A LOT OF NERVOUSNESS TO PUSH PRICES ANY HIGHER.

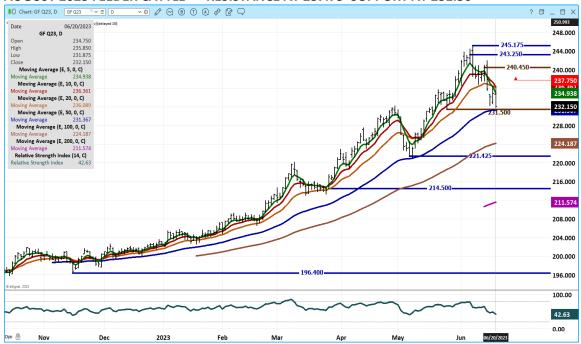
\_\_\_\_\_

ADMIS.com | 312.242.7000 | Chicago | New York | London | Hong Kong | Singapore | Taipei | Shanghai

# AUGUST 2023 FEEDER CATTLE/SEPTEMBER 2023 FEEDER CATTLE SPREAD – BEAR SPREAD. THIS WILL BE AN INDICATOR AFTER COF REPORT



#### AUGUST 2023 FEEDER CATTLE - RESISTANCE AT 237.75 SUPPORT AT 231.50



# ADMIS.com | 312.242.7000 | Chicago | New York | London | Hong Kong | Singapore | Taipei | Shanghai

#### OCTOBER 2023 FEEDER CATTLE - RESISTANCE AT 241.65 SUPPORT AT 236.40



\_\_\_\_\_

# **HOGS**

## **USDA ESTIMATED FEDERAL HOG SLAUGHTER**

JUNE 20, 2023	469,000
WEEK AGO	457,000
YEAR AGO	449,000
WEEK TO DATE	927,000
SAME PERIOD LAST WEEK	936,000
SAME PERIOD LAST YEAR (ACT)	931,000

\_\_\_\_\_

\_\_\_\_\_

CME LEAN HOG INDEX ON 06/16/2023 WAS 88.21 UP 57 CENTS FROM PREVIOUS DAY

CME PORK CUTOUT INDEX 06/19/2023 AT \$91.34 DOWN 1.35 FROM PREVIOUS DAY

THE CME LEAN HOG INDEX IS MINUS \$3.13 TO THE CME PORK INDEX.

ADMIS.com | 312.242.7000 | Chicago | New York | London | Hong Kong | Singapore | Taipei | Shanghai

#### WEEKLY FUTURES PRICE CHANGE

	06/16/2023	06/23/2023
JULY 2023 LEAN HOGS	92.10	
AUGUST 2023 LEAN HOGS	89.12	
OCTOBER 2023 LEAN HOGS	79.22	
<b>DECEMBER 2023 LEAN HOGS</b>	75.75	
FEBRUARY 2023 LEAN HOGS	80.70	
APRIL 2023 LEAN HOGS	85.80	

## JUNE 14, 2023 JUNE LEAN HOGS FUTURES SETTLEMENT WAS \$87.20

\_\_\_\_\_

Time to Shake Things Up in the Meat Business

https://www.porkbusiness.com/news/hog-production/time-shake-things-meat-business-part-1

No kidding!!! Pork producers need to make pork chops and pork roasts taste like pork instead of seasoned cardboard.

\_\_\_\_\_

With June Lean Hogs off the board, it is a time when speculators come out in force. June Lean Hogs last traded at \$87.20. Since then, Lean Hogs have moved up. July Lean Hogs closed higher on Tuesday at \$93.20 with July \$6.00 over where June settled. July 2023 moved to the 200 day moving average and found resistance.

Pork prices were higher on early sales Tuesday and lower on afternoon sales. Over the past month plus, pork has been higher. Cash hog prices are higher. Pork and hogs have been improving on demand for pork, slower slaughter and a decline in weights.

Pork is cheap compared to beef and going forward, as inflation remains high and food prices remain high, pork will compete with beef.

January through April 2023, U.S. Pork Plus Pork Variety Meat Exports were up 14% compared to same time in 2022. Pork muscle cuts were up 9% and variety meat exports were up 37%.

Pork net export sales were 26,700 MT for week ending June 8, 2023. Mexico was largest buyer taking 10,700 MT followed by Japan taking 4,700 MT with Australia at 1900 MT, China also took 1900 MT and Canada with 1600 MT.

WEEK ENDING JUNE 01, 2023 NET EXPORT SALES WERE 25, 500 MT WEEK ENDING MAY 25, 2023 NET EXPORT SALES WERE 22,600 MT WEEK ENDING MAY 18, 2023 NET EXPORT SALES WERE 29,200 MT WEEK ENDING MAY 11, 2023 NET EXPORT SALES WERE 31,900 MT

ADMIS.com | 312.242.7000 | Chicago | New York | London | Hong Kong | Singapore | Taipei | Shanghai

#### **PORK REPORT FOB PLANT - NEGOTIATED SALES**

Based on negotiated prices and volume of pork cuts delivered within 14 days and on average industry cutting yields. Calculations for 215 lb. Pork Carcass. 55-56% lean, 0.55"-0.70" BF Last Rib

Loads PORK CUTS: 266.02

Loads TRIM/PROCESS PORK: 41.43

2:00 PM	LOADS	CARCASS	LOIN	BUTT	PIC	RIB	HAM	BELLY
06/20/2023	307.45	94.62	91.65	146.19	78.54	141.50	85.87	98.51
CHANGE:		-1.44	-0.25	0.84	-2.07	2.90	-1.22	-6.05
FIVE DAY AVERAGE		92.73	90.28	143.40	76.82	133.41	84.44	97.21
11:00 AM	LOADS	CARCASS	LOIN	BUTT	PIC	RIB	HAM	BELLY
06/20/2023	184.76	94.71	91.25	143.86	77.51	140.61	93.83	90.21
CHANGE:		-1.35	-0.65	-1.49	-3.10	2.01	6.74	-14.35
FIVE DAY AVERAGE		92.74	90.20	142.93	76.61	133.23	86.03	95.55
2:00 PM	LOADS	CARCASS	LOIN	BUTT	PIC	RIB	нам	BELLY
			_					
06/19/2023	237.46	96.06	91.90	145.35	80.61	138.60	87.09	104.56
CHANGE:		3.73	1.31	1.39	4.76	5.93	3.29	8.04
FIVE DAY AVERAGE		91.71	89.51	141.40	76.17	129.96	83.57	96.35

\_\_\_\_\_

# DAILY DIRECT AFTERNOON HOG REPORT - PLANT DELIVERED PURCHASE JUNE 20, 2023

https://www.ams.usda.gov/sites/default/files/media/LMRSwineReportingHandout.pdf

**National Negotiated Carcass Price** 

Head Count: 28,299 Lowest price: 80.00 Highest price: 99.00 Weighted Average 95.56

**Change from Previous Day 0.73 HIGHER** 

Other Market Formula (Carcass)

Head Count: 20,059 Lowest Base Price: 85.67 Highest Base Price: 102.96 Weighted Average Price: 91.88

Swine/Pork Market Formula (Carcass)

Head Count 134,631 Lowest base price: 77.56 Highest Base Price: 99.85 Weighted Average Price 88.53

## ADMIS.com | 312.242.7000 | Chicago | New York | London | Hong Kong | Singapore | Taipei | Shanghai

**Other Purchase Arrangement (Carcass)** 

HEAD COUNT: 65,457 Lowest base price: 81.63 Highest base price: 112.02 Weighted Average Price: 89.83

#### NATIONAL DAILY DIRECT HOG PRIOR DAY REPORT - SLAUGHTERED SWINE

HTTPS://WWW.AMS.USDA.GOV/MNREPORTS/AMS 2511.PDF

**SLAUGHTER DATA FOR JUNE 19, 2023** 

\*\*PRODUCER SOLD:
HEAD COUNT 217,887
AVERAGE LIVE WEIGHT 277.01
AVERAGE CARCASS WEIGHT 207.47

**PACKER SOLD:** 

HEAD COUNT 28,285 AVERAGE LIVE WEIGHT 285.17

AVERAGE CARCASS WEIGHT 212.20

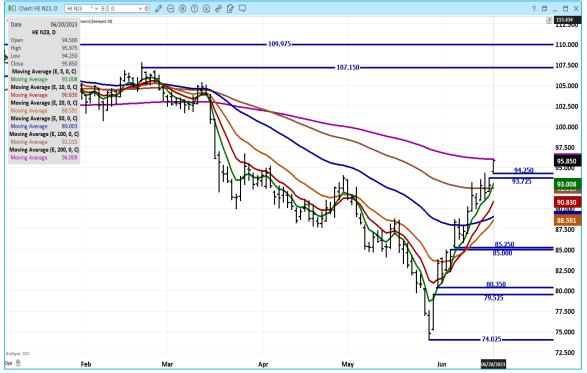
PACKER OWNED:
HEAD COUNT 177,810
AVERAGE LIVE WEIGHT 280.65
AVERAGE CARCASS WEIGHT 212.31

## AUGUST/OCTOBER 2023 LEAN HOG SPREAD - BULL SPREAD WIDENING



# ADMIS.com | 312.242.7000 | Chicago | New York | London | Hong Kong | Singapore | Taipei | Shanghai

# JULY 2023 LEAN HOGS - RESISTANCE AT 200 DAY MOVING AVERAGE AT 96.10 SUPPORT AT 93.00 TO 90.35 VOLUME AT 14133

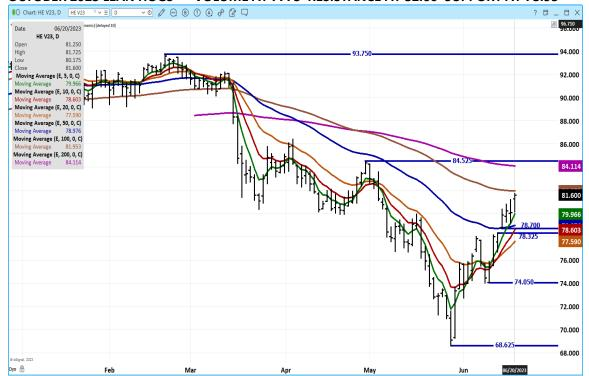


### AUGUST 2023 LEAN HOGS - VOLUME AT 23053 RESISTANCE AT 95.35 SUPPORT AT 90.32 TO 87.85



## ADMIS.com | 312.242.7000 | Chicago | New York | London | Hong Kong | Singapore | Taipei | Shanghai

## OCTOBER 2023 LEAN HOGS - VOLUME AT 7775 RESISTANCE AT 82.00 SUPPORT AT 78.95



## ALL CHARTS FROM ESIGNAL INTERACTIVE, INC.

\_\_\_\_\_

#### **CHRISTOPHER LEHNER**

chris.lehner@admis.com 312 242 7942 913.787.6804

# ADMIS.com | 312.242.7000 | Chicago | New York | London | Hong Kong | Singapore | Taipei | Shanghai