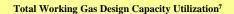
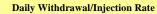

Archer Financial Services

Weekly Natural Gas Report												
EIA STATISTICS ¹												
	REPORTED GAS IN STORAGE DAILY WITHDRAWAL/INJECTIO									NJECTION		
Week						2023	Week	2022	Week		Week	
Ending	South Central ²	East ³	Midwest ⁴	Mountain ⁵	Pacific ⁶	Total	Change	Total	Change	2023	Change	2022
22-Mar	991	387	528	166	223	2296	(36)	1853	(47)	(5.14)	(6.14)	(6.71)
29-Mar	996	363	510	162	227	2259	(37)	1830	(23)	(5.29)	(0.14)	(3.29)
5-Apr	1014	362	512	165	229	2283	24	1855	25	3.43	8.71	3.57
12-Apr-24	1029	379	528	167	230	2333	50	1930	75	7.14	3.71	10.71
19-Apr								2009	79			11.29
26-Apr								2063	54			7.71
3-May								2141	78			11.14









RIG COUNTS ⁸								
Producing:	Oil	Natural Gas	Misc.	US Total	Percentage Oil	Percentage Gas		
Latest Week	506	109	2	617	82.0%	17.7%		
Prior Week	508	110	2	620	81.9%	17.7%		
Year Ago	588	157	3	748	78.6%	21.0%		
HEATING DEGREE DAY SUMMARY ⁹								

For the week ending 13-Api-2024							
	Latest		Percent of				
City	Week	Normal	Normal				
BOSTON	129	131	98.5%				
NEW YORK	102	103	99.0%				
WASHINGTON	73	74	98.6%				
CHICAGO	133	132	100.8%				
MINNEAPOLIS	146	149	98.0%				
DALLAS	8	21	38.1%				
OKLAHOMA CITY	47	53	88.7%				
DENVER	145	134	108.2%				
SEATTLE	110	111	99.1%				

¹ Statistics as reported by the Energy Information Agency. All figures in Billions of Cubic Feet unless otherwise noted.

² South Central region includes TX, OK, KS, LA, MS and AL

³ East region includes all Atlantic Coast states, including OH, PA, VT, and WV

⁴ Midwest region includes MN, IA, MO, WI, IL, MI, IN, KY and TN

 $^{\rm 5}$ Mountain region includes ID, NV, MT, WY, UT, AZ, ND, SD, NE, CO, and NM

⁶ Pacific region includes WA, OR, and CA

⁷ Reported Gas in Storage as a percentage of Working Gas Design Capacity. For explanation of Working Gas Design Capacity see: www.cia.gov/naturalgas/storagecapacity/

⁸ As Reported By Baker-Hughes. Miscellaneous includes wells drilling for both Oil and Gas.

⁹ Heating Degree Days given during winter months, Cooling Degree Days over Summer months. Changeover is as appropriate.

The information and comments contained herein are provided as general commentary of market conditions and are not and should not be interpreted as trading advice or recommendation. The information and comments contained herein are not and should not be interpreted to be predictive of any future market event or condition. The information and comments contained herein is provided by ADM Investor Services, Inc. and not Archer Daniels Midland Company. Copyright © ADM Investor Services, Inc.