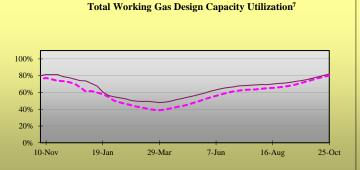

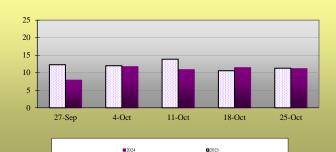
Archer Financial Services

Weekly Natural Gas Report												
EIA STATISTICS ¹												
	REPORTED GAS IN STORAGE DAILY WITHDRAWAL/INJECTION											
Week						2024	Week	2023	Week		Week	
Ending	South Central ²	East ³	Midwest ⁴	Mountain ⁵	Pacific ⁶	Total	Change	Total	Change	2024	Change	2023
4-Oct	1137	873	1041	286	293	3629	82	3529	84	11.71	3.86	12.00
11-Oct	1166	893	1067	287	293	3705	76	3626	97	10.86	(0.86)	13.86
18-Oct	1205	901	1088	291	300	3785	80	3700	74	11.43	0.57	10.57
25-Oct-24	1240	919	1109	291	305	3863	78	3779	79	11.14	(0.29)	11.29
1-Nov								3773	(6)			(0.86)
8-Nov								3833	60			8.57
15-Nov								3826	(7)			(1.00)



---- Previous Year





RIG COUNTS ⁸							
Producing:	Oil	Natural Gas	Misc.	US Total	Percentage Oil	Percentage Gas	
Latest Week	480	101	4	585	82.1%	17.3%	
Prior Week	482	99	4	585	82.4%	16.9%	
Year Ago	504	117	4	625	80.6%	18.7%	
HEATING DEGREE DAY SUMMARY ⁹							

E	1-	 20	0.4	2024	

For the week ending 26-Oct-2024							
	Latest		Percent of				
City	Week	Normal	Normal				
BOSTON	93	93	100.0%				
NEW YORK	69	70	98.6%				
WASHINGTON	63	59	106.8%				
CHICAGO	111	108	102.8%				
MINNEAPOLIS	137	138	99.3%				
DALLAS	4	19	21.1%				
OKLAHOMA CITY	41	47	87.2%				
DENVER	127	118	107.6%				
SEATTLE	100	101	99.0%				

¹ Statistics as reported by the Energy Information Agency. All figures in Billions of Cubic Feet unless otherwise noted.

² South Central region includes TX, OK, KS, LA, MS and AL

³ East region includes all Atlantic Coast states, including OH, PA, VT, and WV

⁴ Midwest region includes MN, IA, MO, WI, IL, MI, IN, KY and TN

 $^{\rm 5}$ Mountain region includes ID, NV, MT, WY, UT, AZ, ND, SD, NE, CO, and NM

⁶ Pacific region includes WA, OR, and CA

⁷ Reported Gas in Storage as a percentage of Working Gas Design Capacity. For explanation of Working Gas Design Capacity see: www.cia.gov/naturalgas/storagecapacity/

⁸ As Reported By Baker-Hughes. Miscellaneous includes wells drilling for both Oil and Gas.

⁹ Heating Degree Days given during winter months, Cooling Degree Days over Summer months. Changeover is as appropriate.

The information and comments contained herein are provided as general commentary of market conditions and are not and should not be interpreted as trading advice or recommendation. The information and comments contained herein are not and should not be interpreted to be predictive of any future market event or condition. The information and comments contained herein is provided by ADM Investor Services, Inc. and not Archer Daniels Midland Company. Copyright © ADM Investor Services, Inc.