
### Quality of Support or Resistance...

ADM

Low Medium Strong

ADM Investor Services International Limited

# Eddie's Crayons...on SOFTS (Part 2) COCOA, FIBRE, DAIRY & RUBBER!



ADM Investor Services International Limited, registered in England No. 2547805, is authorised and regulated by the Financial Conduct Authority [FRN 148474] and is a member of the London Stock Exchange. Registered office: 3rd Floor, The Minster Building, 21 Mincing Lane, LONDON EC3R 7AG. A subsidiary of Archer Daniels Midland Company. The information within this publication has been compiled for general purposes only. Although every attempt has been made to ensure the accuracy of the information, ADM Investor Services International Limited (ADMISI) assumes no responsibility for any errors or omissions and will not update it. The views in this publication reflect solely those of the authors and not necessarily those of ADMISI or its affiliated institutions. This publication and information herein should not be considered investment advice nor an offer to sell or an invitation to invest in any products mentioned by ADMISI. © 2020 ADM Investor Services International Limited. Any Charts are powered by Eddie Tofpik with the occasional help of Thomson Reuters Elkon.

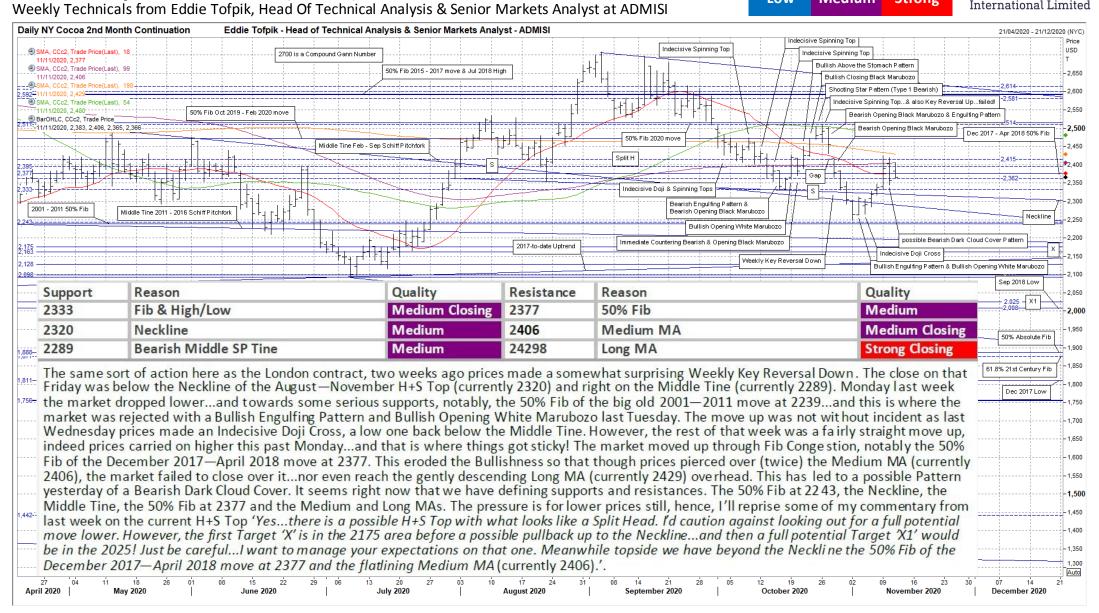
Quality of Support or Resistance...

ADM

Low Medium Strong

ADM Investor Services International Limited

## Eddie's Crayons...on SOFTS (Part 2) COCOA, FIBRE, DAIRY & RUBBER!



ADM Investor Services International Limited, registered in England No. 2547805, is authorised and regulated by the Financial Conduct Authority [FRN 148474] and is a member of the London Stock Exchange. Registered office: 3rd Floor, The Minster Building, 21 Mincing Lane, LONDON EC3R 7AG. A subsidiary of Archer Daniels Midland Company. The information within this publication has been compiled for general purposes only. Although every attempt has been made to ensure the accuracy of the information, ADM Investor Services International Limited (ADMISI) assumes no responsibility for any errors or omissions and will not update it. The views in this publication reflect solely those of the authors and not necessarily those of ADMISI or its affiliated institutions. This publication and information herein should not be considered investment advice nor an offer to sell or an invitation to invest in any products mentioned by ADMISI. © 2020 ADM Investor Services International Limited. Any Charts are powered by Eddie Tofpik with the occasional help of Thomson Reuters Elkon.

Quality of Support or Resistance...

ADM

Low Medium Strong

ADM Investor Services International Limited

# Eddie's Crayons...on SOFTS (Part 2) COCOA, FIBRE, DAIRY & RUBBER! Weekly Technicals from Eddie Tofpik. Head Of Technical Analysis & Senior Markets Analyst at ADMISI

Cumport	Decem	Quality	Deciatores	Doggon	Quality	BarOHLC, CTc2, Trade Price
Support	Reason	Quality	Resistance	Reason	Quality	11/11/2020, 71.79, 72.19, 71.29, 71.40 SMA, CTc2, Trade Price(Last), 99
71.03	Congestion	Medium Closing	71.70	Congestion	Medium Closing	11/11/2020, 65.68 SMA, CTc2, Trade Price(Last), 198
69.72	Congestion	Medium Closing	71.89	50% Fib & Congestion	Medium Closing	SMA, CTc2, Trade Price(Last), 18 11/11/2020, 71.38
69.40	Congestion	Medium Closing	72.72	Congestion	Medium Closing	SMA, CTc2, Trade Price(Last), 54
higher. The C both a comb market could 2 & 3 were N stimulated b dating from of the big old seems that t end of Nover	Some seven weeks since I pointed out the possible Gapping market moved higher, with a poter ined Daily & Weekly Key Reversal Down two don't take any more it seemed. However, the Monday and Tuesday last week and the wholey something else, this time the lesser Fib at June—November 2017 that prompted the tod 2018—2020 move at 71.89 that slowed at the market is having a hard time making the mber there may well be. The Uptrend (curre e distant Medium MA (currently 65.68). At	ntial Target 'X' in the rest of weeks ago. The rest of the Friday two weeks along the action was a Bull 69.02 in namebut are around back upend eroded the moves a final steps up to ently 68.22) is rising	e 74.50 area. He asonwe'd co s ago was also l lish Morning Do it really this les . Yet even now e up back in mi wards Target '2 gas are both t	lowever, prices stopped and turned around ome up to the former early 2020 high at 73. Day 1 of a 3 day Pattern that is seemingly so oji Star Pattern. Again, the Pattern seems to ser Fib is within a Congestion Band between, the move up became limited, this time by d October. Overall, the Bullish pressure is so X'. There is no immediate time pressurebuthe Uptrend's companion Short/Medium Mediate.	and dropped with .07and the till playing out. Day o have been en 67.40—69.40 the same 50% Fib till there. It just ut I suspect by the IA (currently 67.97)  Indecisive D. Bullish Deni & Bullish Eng  Weekly Key Revers Indecisive Spinning Top	38.2% Absolute F 81.91 2019 High 50% Fib 2018 - 2020 move  X 2020 High 2020 High 65.57 65.04 67.57 65.04 67.57 65.04 67.57 65.04 68.87 69.02 67.57 65.04 68.87 69.02 67.57 65.04 68.87 69.02 67.57 65.04 68.87 69.02 67.57 68.04 69.02 69.02 69.02 60.57 60.

ADM Investor Services International Limited, registered in England No. 2547805, is authorised and regulated by the Financial Conduct Authority [FRN 148474] and is a member of the London Stock Exchange. Registered office: 3rd Floor, The Minster Building, 21 Mincing Lane, LONDON EC3R 7AG. A subsidiary of Archer Daniels Midland Company. The information within this publication has been compiled for general purposes only. Although every attempt has been made to ensure the accuracy of the information, ADM Investor Services International Limited (ADMISI) assumes no responsibility for any errors or omissions and will not update it. The views in this publication reflect solely those of the authors and not necessarily those of ADMISI or its affiliated institutions. This publication and information herein should not be considered investment advice nor an offer to sell or an invitation to invest in any products mentioned by ADMISI. © 2020 ADM Investor Services International Limited. Any Charts are powered by Eddie Tofpik with the occasional help of Thomson Reuters Eikon.

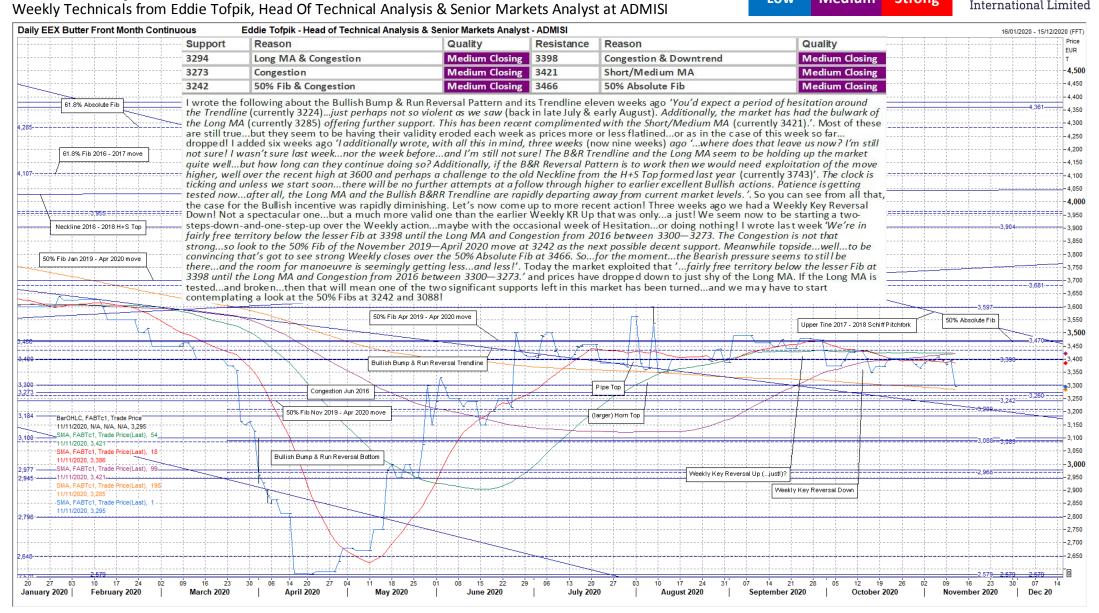
Quality of Support or Resistance...

ADM

Low Medium Strong

ADM Investor Services International Limited

## Eddie's Crayons...on SOFTS (Part 2) COCOA, FIBRE, DAIRY & RUBBER!



ADM Investor Services International Limited, registered in England No. 2547805, is authorised and regulated by the Financial Conduct Authority [FRN 148474] and is a member of the London Stock Exchange. Registered office: 3rd Floor, The Minster Building, 21 Mincing Lane, LONDON EC3R 7AG. A subsidiary of Archer Daniels Midland Company. The information within this publication has been compiled for general purposes only. Although every attempt has been made to ensure the accuracy of the information, ADM Investor Services International Limited (ADMISI) assumes no responsibility for any errors or omissions and will not update it. The views in this publication reflect solely those of the authors and not necessarily those of ADMISI or its affiliated institutions. This publication and information herein should not be considered investment advice nor an offer to sell or an invitation to invest in any products mentioned by ADMISI. © 2020 ADM Investor Services International Limited. Any Charts are powered by Eddie Tofpik with the occasional help of Thomson Reuters Elkon.

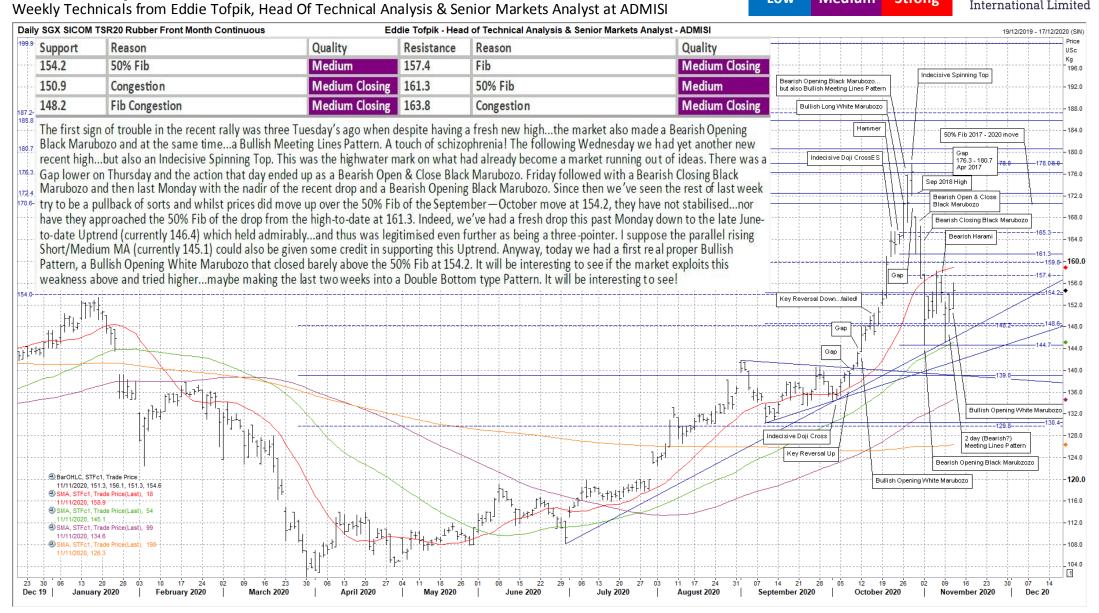
#### Quality of Support or Resistance...

ADM

Low Medium Strong

ADM Investor Services International Limited

## Eddie's Crayons...on SOFTS (Part 2) COCOA, FIBRE, DAIRY & RUBBER!



ADM Investor Services International Limited, registered in England No. 2547805, is authorised and regulated by the Financial Conduct Authority [FRN 148474] and is a member of the London Stock Exchange. Registered office: 3rd Floor, The Minster Building, 21 Mincing Lane, LONDON EC3R 7AG. A subsidiary of Archer Daniels Midland Company. The information within this publication has been compiled for general purposes only. Although every attempt has been made to ensure the accuracy of the information, ADM Investor Services International Limited (ADMISI) assumes no responsibility for any errors or omissions and will not update it. The views in this publication reflect solely those of the authors and not necessarily those of ADMISI or its affiliated institutions. This publication and information herein should not be considered investment advice nor an offer to sell or an invitation to invest in any products mentioned by ADMISI. © 2020 ADM Investor Services International Limited. Any Charts are powered by Eddie Tofpik with the occasional help of Thomson Reuters Eikon.