UNITED STATES

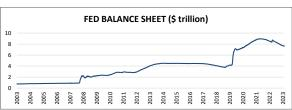
Macro Snapshot 19 February 2024 09:34 London



ECONOMIC INDICATORS	Current	Δ Previous	Trend	Next Release (UK)	Days
Base rate (upper bound)	5.50%	0	(5y)	20-Mar 18:00	30
Budget Deficit (%GDP)	-6.3%	+0.14%	(5y)	12-Mar 18:00	22
GDP Annualised QoQ	3.3%	-1.60%		28-Feb 13:30	9
Unemployment	3.7%	0.00%		08-Mar 13:30	18
Nonfarm Payrolls	353k	+20k	(5y)	08-Mar 13:30	18
ADP National Employment Report	107k	-5 <mark>1</mark> k	(5y)	06-Mar 13:15	16
JOLTS Job Openings	9026k	+101k	(5y)	06-Mar 15:00	16
Initial Jobless Claims	212k	-8k	,,,,,,,,,,,,,,,,,,,,,,,,,,,,,,,,,,,,,,	22-Feb 13:30	3
CPI YoY	3.1%	-0.30%	(5y)	12-Mar 12:30	22
Core CPI YoY	3.9%	0.00%	(5y)	12-Mar 12:30	22
Core PCE YoY	2.93%	-0.22%	(5y)	29-Feb 13:30	10
PPI Final Demand YoY	0.90%	-0.10%	(5y)	14-Mar 12:30	24
PPI F.D. ex. Food & Energy YoY	2.00%	+0.30%	(5y)	14-Mar 12:30	24
Industrial Production MoM	-0.10%	-0. 1 0%	(5y)	15-Mar 13:15	25
Durable Goods Orders	0.00%	-5. <mark>4</mark> 0%	~~~ (5y)	27-Feb 13:30	8
Factory Orders	0.20%	-2.40%	~~~ (5y)	05-Mar 15:00	15
New Home Sales SAAR	664k	+49k	~~~~~ (5y)	26-Feb 15:00	7
Personal Income MoM	0.30%	-0.10%		29-Feb 13:30	10
Personal Spending MoM	0.70%	+0.30%		29-Feb 13:30	10
Retail Sales MoM	-0.80%	-1.20%		14-Mar 12:30	24

PMI/CONFIDENCE INDICES	Current	Δ Previous	Trend	Next Release (UK)	Days
S&P Services	52.5	+1.1	(2y)	22-Feb 14:45	3
ISM Services	53.4	+2.9	(2y)	05-Mar 15:00	15
S&P Manufacturing	50.7	+2.8	(2y)	22-Feb 14:45	3
ISM Manufacturing	49.1	+2.0	(2y)	01-Mar 15:00	11
Chicago Business Barometer	46	-1 .2	~~~ (5y)	29-Feb 14:45	10
Consumer Sentiment (Uni. Mich)	79.6	+0.6	~~~~ (5y)	01-Mar 15:00	11
Consumer Confidence (Conf. Bd.)	114.8	+6.8	~~~ (5y)	27-Feb 15:00	8

EQUITIES	Current	∆% 1d	Trend	DivYld	vs. 30yr
Dow Jones	38628.0	-0.37%	(6m)	1.9%	-2.5%
S&P 500	5005.6	-0.48%	(6m)	1.4%	-3.0%
Nasdaq	15775.65	-0.8 <mark>2%</mark>	(6m)	0.7%	-3.7%
Russell 2000	2032.74	-1.39%	(6m)	1.5%	-2.9%
VIX Index	14.67	+3.02%	(6m)	-	-



CURRENCIES	1 USD =	Δ% 1d	Trend
EUR	€0.9281	+0.02%	Manufacture (1y)
GBP	£0.7929	-0.08%	12)
CAD	C\$1.3475	-0.07%	my (1y)
JPY	¥149.93	-0.19%	(1y)
CNY	¥7.1983	+0.07%	(1y)
AUD	A\$1.5287	-0.16%	monthson (14)
DXY Dollar Index	104.22	-0.05%	manufacture (14)
Bitcoin (\$ per \$)	\$52,273.32	+0.77%	(1y)

COMMODITIES	Current	Δ% 1d Trend
Gold (1oz t)	\$2,019.64	+0.30% (5y)
Silver (1oz t)	\$23.11	-1.34%(5y)
Platinum (1oz t)	\$909.71	+0.01%
Palladium (1oz t)	\$960.40	+0.95% (5y)
Copper (1lb)	\$3.8095	-0.76%(5y)
WTI Crude (1bbl)	\$78.75	-0.56% (5y)
Nat. Gas (1MMBtu)	\$1.56	-3.36%(5y)
Wheat (1bsh)	\$5.5900	-1.45%(2y)
Corn (1bsh)	\$4.1650	-0.30% (5y)
Soybean (1bsh)	\$11.7625	+0.88%
Coffee (1lb)	\$1.8670	+0.84% (2y)
Sugar (1lb)	\$0.2259	+1.57%(2y)
Cocoa (1mt)	\$28.08	+1.08% ~~~~~ (5y)

CREDIT	Current	∆ 1d	Trend	
CDX N.A. IG 5yr	53.18 +0	.8bp <mark>s</mark>	(5y)	
CDX N.A. HY 5yr	346.69 +5	.1bp <mark>s</mark>	(5y)	

RATES	Current	Δ 1d Trend	6 7
1-month	5.388%	0.0bps (6m)	5
3-month	5.379%	0.0bps (6m)	present 1m ago
6-month	5.333%	0.0bps (6m)	
2-year	4.643%	0.0bps (6m)	3 - 3m ago
5-year	4.275%	0.0bps (6m)	2 - 6m ago
10-year	4.281%	0.0bps (6m)	1 - 1y ago
20-year	4.562%	0.0bps (6m)	0 +
30-year	4.437%	0.0bps (6m)	2yr 3yr 5yr 7yr 10yr 20yr 30yr

CURVES	Current	Δ1d Trend	1m low/high	3m low/high	6m low/high
2/10	-36bps	0.0bps (6m)	-36/-18	-53/-16	-85/-16
2/30	-21bps	0.0bps (6m)	-21/8	-44/8	-79/8
5/10	1bps	0.0bps (6m)	0/12	-3/13	-20/13
5/30	16bps	0.0bps (6m)	15/37	6/37	-15/37
10/30	16bps	0.0bps (6m)	15/26	8/26	4/26

INFLATION-LINKED (REAL	YIELDS)			3 ¬		
	Current	Δ 1d	Trend			—— present
2yr	2.088%	0.0bps ~~~	(6m)	2 -		····· 1m ago
5yr	1.880%	0.0bps	(6m)	1 -		3m ago
10yr	1.949%	0.0bps	~~~~ (6m)	0		6m ago
20yr	2.162%	0.0bps	(6m)	-1 - 2yr	5yr 10yr 20yr 30yr	— — 1y ago
30yr	2.158%	0.0bps	(6m)	-2		2y ago

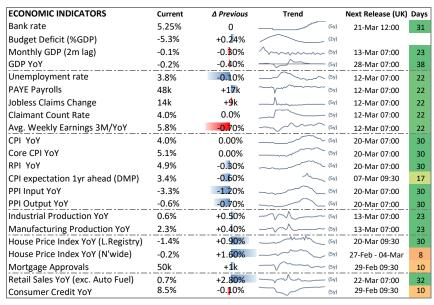
BREAKEVENS	Current	∆ 1d	Trend	1m low/high	3m low/high	6m low/high
2yr	2.65%	0.0bps -	(6m)	2.3%/2.6%	2%/2.6%	1.8%/2.6%
5yr	2.42%	-0.1bps	(6m)	2.2%/2.4%	2.1%/2.4%	2.1%/2.5%
10yr	2.33%	0.0bps ⁻	(6m)	2.2%/2.3%	2.2%/2.3%	2.2%/2.5%
30yr	2.31%	+0.0bps ⁻	(6m)	2.2%/2.4%	2.2%/2.4%	2.2%/2.6%

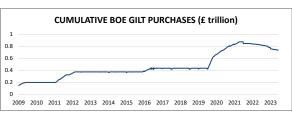
ADM Investor Services International Limited, registered in England No. 2547805, is authorised and regulated by the Financial Conduct Authority [FRN 148474] and is a member of the London Stock Exchange. The information within this publication has been compiled for general purposes only. Although every attempt has been made to ensure the accuracy of the information, ADM Investor Services International Limited (ADMISI) assumes no responsibility for any errors or omissions and will not update it. The views in this publication reflect solely those of the authors and not necessarily those of ADMISI or its affiliated institutions. This publication and information herein should not be considered investment advice nor an offer to sell or an invitation to invest in any products mentioned by ADMISI. © 2024 ADM Investor Services International Limited.

UNITED KINGDOM

Macro Snapshot 19 February 2024 09:34 London





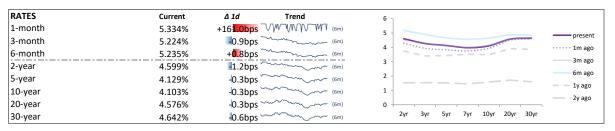


CURRENCIES	1 GBP =	∆% 1d	Trend
USD	\$1.2613	+0.09%	warman (1)
EUR	€1.1707	+0.13%	JANY (1y)
JPY	¥189.09	-0.09%	
CAD	C\$1.6995	+0.01%	and and and (1y)
AUD	A\$1.9281	-0.07%	~~~~~~~~~~~~~~~~~~~~~~~~~~~~~~~~~~~~~~
CHF	SFr1.1110	+0.09%	~~~~~~~~~ (1y)
CNY	¥9.0795	-0.02%	(1y)


COMMODITIES	Current	Δ% 1d	Trend
Brent Crude	\$82.57	1.08% -	(5y)
UK Natural Gas (thm)	£0.5965	1.50% _	(5y)

PMI/CONFIDENCE INDICES	Current	Δ Previous	Trend	Next Release (UK)	Days
S&P Services	54.3	+0.9	(2y)	22-Feb 09:30	3
S&P Manufacturing	47	+0.8	(2y)	22-Feb 09:30	3
S&P Construction	48.8	+2.0	(2y)	06-Mar 09:30	16
Lloyds Business Barometer	44	+9.0	(5y)	29-Feb 00:01	10
GfK Consumer Confidence	-19	+3.0	(5y)	23-Feb 00:01	4

EQUITIES	Current	Δ% 1d	Trend	DivYld	vs. 30yr
FTSE100	7708.5	-0.04%	(6m)	4.0%	-0.7%
FTSE250	19179.4	-0.07%	(6m)	3.6%	-1.0%
FTSE All	4203.39	-0.04%	(6m)	4.0%	-0.7%



CURVES	Current	Δ1d Trend	1m low/high	3m low/high	6m low/high
2/10	-50bps	+0.9bps (6m)	-53/-36	-62/-35	-81/-20
2/30	4bps	+0.6bps (6m)	-3/31	-12/34	-59/34
5/10	-3bps	-0.0bps \	-3/10	-7/13	-33/13
5/30	51bps	-0.3bps (6m)	47/76	40/82	-11/82
10/30	54bps	-0.3bps (6m)	50/67	43/69	19/69



BREAKEVENS	Current	Δ 1d	Trend	1m low/high	3m low/high	6m low/high
5yr	3.67%	-0.1bps	(6m)	3.56%/3.73%	3.56%/3.8%	3.56%/4.09%
10yr	3.52%	-0.2bps	(6m)	3.44%/3.57%	3.44%/3.71%	3.44%/3.89%
30yr	3.22%	-0.1bps	(6m)	3.14%/3.23%	3.11%/3.37%	3.11%/3.46%

ADM Investor Services International Limited, registered in England No. 2547805, is authorised and regulated by the Financial Conduct Authority [FRN 148474] and is a member of the London Stock Exchange. The information within this publication has been compiled for general purposes only. Although every attempt has been made to ensure the accuracy of the information, ADM Investor Services International Limited (ADMISI) assumes no responsibility for any errors or omissions and will not update it. The views in this publication reflect solely those of the authors and not necessarily those of ADMISI or its affiliated institutions. This publication and information herein should not be considered investment advice nor an offer to sell or an invitation to invest in any products mentioned by ADMISI. © 2024 ADM Investor Services International Limited.