UNITED STATES

Macro Snapshot

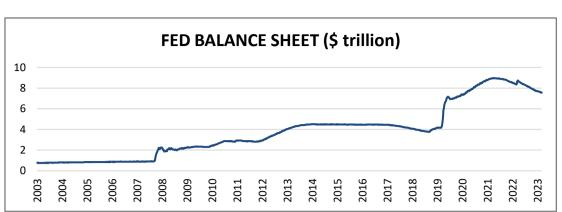
11 March 2024 11:01 London



ECONOMIC INDICATORS	Current	Δ Previous	Trend	Next Release (UK)	Days
Base rate (upper bound)	5.50%	0	(5y)	20-Mar 18:00	9
Budget Deficit (%GDP)	-6.3%	+0.14%	(5y)	12-Mar 18:00	1
GDP Annualised QoQ	3.2%	-1 <mark>.7</mark> 0%	(5y)	28-Mar 12:30	17
Unemployment	3.9%	+0.20%	(5y)	05-Apr 13:30	25
Nonfarm Payrolls	275k	+46k	(5y)	05-Apr 13:30	25
ADP National Employment Report	140k	+29k	(5y)	03-Apr 13:15	23
JOLTS Job Openings	8863k	-2 <mark>6</mark> k	(5y)	02-Apr 15:00	22
Initial Jobless Claims	217k	0k	, (5y)	14-Mar 12:30	3
CPI YoY	3.1%	-0.30%	(5y)	12-Mar 12:30	1
Core CPI YoY	3.9%	0.00%	(5y)	12-Mar 12:30	1
Core PCE YoY	2.85%	-0.09%	(5y)	29-Mar 12:30	18
PPI Final Demand YoY	0.90%	-0.10%	(5y)	14-Mar 12:30	3
PPI F.D. ex. Food & Energy YoY	2.00%	+0. <mark>30</mark> %	(5y)	14-Mar 12:30	3
Industrial Production MoM	-0.10%	-0.10%	(5y)	15-Mar 13:15	4
Durable Goods Orders	-6.20%	-5. <mark>9</mark> 0%	~~~~~~~ (5y)	26-Mar 12:30	15
Factory Orders	-3.60%	-3. <mark>3</mark> 0%	~~~ (5y)	02-Apr 15:00	22
New Home Sales SAAR	661k	+1 <mark>0</mark> k	~~~ (5y)	25-Mar 14:00	14
Personal Income MoM	1.00%	+0.70%	(5y)	29-Mar 12:30	18
Personal Spending MoM	0.20%	-0. <mark>5</mark> 0%	(5y)	29-Mar 12:30	18
Retail Sales MoM	-0.80%	-1 <mark>.2</mark> 0%	(5y)	14-Mar 12:30	3

PMI/CONFIDENCE INDICES	Current	Δ Previous	Trend	Next Release (UK)	Days
S&P Services	52.3	- <mark>0</mark> .2	(2y)	21-Mar 13:45	10
ISM Services	52.6	-0 .8	(2y)	03-Apr 15:00	23
S&P Manufacturing	52.2	+1.5	(2y)	21-Mar 13:45	10
ISM Manufacturing	47.8	- <mark>1</mark> .3	(2y)	01-Apr 15:00	21
Chicago Business Barometer	44	- <mark>2</mark> .0	(5y)	28-Mar 13:45	17
Consumer Sentiment (Uni. Mich)	76.9	- <mark>2</mark> .1	(5y)	15-Mar 14:00	4
Consumer Confidence (Conf. Bd.)	106.7	<mark>-4</mark> .2	~(5y)	26-Mar 14:00	15

EQUITIES	Current	Δ% 1d	Trend	DivYld	vs. 30yr
Dow Jones	38722.7	-0.18 <mark>%</mark>	(6m)	1.9%	-2.4%
S&P 500	5123.7	-0.6 <mark>5%</mark>	(6m)	1.4%	-2.9%
Nasdaq	16085.11	-1.16%	(6m)	0.7%	-3.5%
Russell 2000	2082.71	-0.10%	(6m)	1.5%	-2.8%
VIX Index	15.50	+5.16%	, (6m)	-	-



CURRENCIES	1 USD =	Δ% 1d	Trend
EUR	€0.9140	-0.02%	Manufacture (1y)
GBP	£0.7785	+0.09%	amount (1y)
CAD	C\$1.3477	-0.04%	My May (1y)
JPY	¥146.67	-0.2 <mark>7%</mark>	(1y)
CNY	¥7.1852	-0.03%	(1y)
AUD	A\$1.5117	+0.13%	many your (1y)
DXY Dollar Index	102.69	-0.03%	manufacture (1y)
Bitcoin (\$ per 🛱)	\$71,549.88	+3.05%	(1y)

COMMODITIES	Current	Δ% 1d Trend
Gold (1oz t)	\$2,177.16	-0.08%(5y)
Silver (1oz t)	\$24.31	+0.01%(5y)
Platinum (1oz t)	\$926.96	+1.36% ~~~~~~~~ (5y)
Palladium (1oz t)	\$1,035.24	+1.13%
Copper (1lb)	\$3.9030	+0.46%(5y)
WTI Crude (1bbl)	\$77.95	-0.08%(5y)
Nat. Gas (1MMBtu)	\$1.80	-0.44%(5y)
Wheat (1bsh)	\$5.3650	-0.23% (2y)
Corn (1bsh)	\$4.2275	-0.82%(5y)
Soybean (1bsh)	\$11.7900	-0.42% ~~~~~~~~~~(2y)
Coffee (1lb)	\$1.8505	-0.08% ******************************(2y)
Sugar (1lb)	\$0.2151	+1.70%(2y)
Cocoa (1mt)	\$25.89	+1.69% 1,5y)

CREDIT	Current	Δ 1d	Trend
CDX N.A. IG 5yr	49.64 -0	.4bps	(5y)
CDX N.A. HY 5yr	329.35 -0	.9bps	(5y)

RATES	Current	∆ 1d	Trend	6 ¬
1-month	5.381%		16m)	5 - presen
3-month	5.383%	-0.4bps	Marmanna (6m)	present
6-month	5.302%	-0.5bps	(6m)	4 - 1m ago
2-year	4.493%	+ <mark>1.</mark> 7bps	(6m)	3 - 3m ago
5-year	4.056%	+ <mark>0</mark> .9bps	~~~~ (6m)	2 - 6m ago
10-year	4.080%	+0.4bps	~~~~ (6m)	1 - 1y ago
20-year	4.349%	-0.3bps	(6m)	0 - 2y ago
30-year	4.250%	-0.4bps	~~~~ (6m)	2yr 3yr 5yr 7yr 10yr 20yr 30yr

CURVES	Current	Δ 1d Trend	1m low/high	3m low/high	6m low/high
2/10	-41bps	-1.3bps (6m)	-45/-30	-53/-16	-77/-16
2/30	-24bps	-2.1bps	-32/-9	-44/8	-73/8
5/10	2bps	-0.5bps(6m)	-3/4	-3/13	-18/13
5/30	19bps	-1.3bps (6m)	8/24	6/37	-14/37
10/30	17bps	-0.8bps ~~~~~ (6m)	12/20	8/26	4/26

INFLATION-LINKED (RE	AL YIELDS)		3 -	
	Current	Δ 1d Trend	3	—— present
2yr	1.870%	-1.8bps (6m)	2 -	••••• 1m ago
5yr	1.705%	+0.7bps(6m)	0	3m ago
10yr	1.796%	+0.3bps(6m)	-1 2yr 5yr 10yr 20yr 30yr	6m ago
20yr	2.044%	+0.4bps	-2	— — 1y ago
30yr	1.996%	-0.4bps (6m)	-3	— - 2y ago

BREAKEVENS	Current	∆ 1d	Trend	1m low/high	3m low/high	6m low/high	
2yr	2.78%	+ <mark>3.2bp</mark> s ~	(6m)	2.4%/2.8%	2%/2.8%	1.8%/2.8%	
5yr	2.39%	+ <mark>0.0bps </mark>	~~~~~~ (6m)	2.3%/2.5%	2.1%/2.5%	2.1%/2.5%	
10yr	2.28%	-0.0bps ~	~~~~~~~~ (6m)	2.2%/2.3%	2.2%/2.3%	2.2%/2.5%	
30yr	2.25%	+0.0bps ~	(6m)	2.2%/2.3%	2.2%/2.4%	2.2%/2.6%	

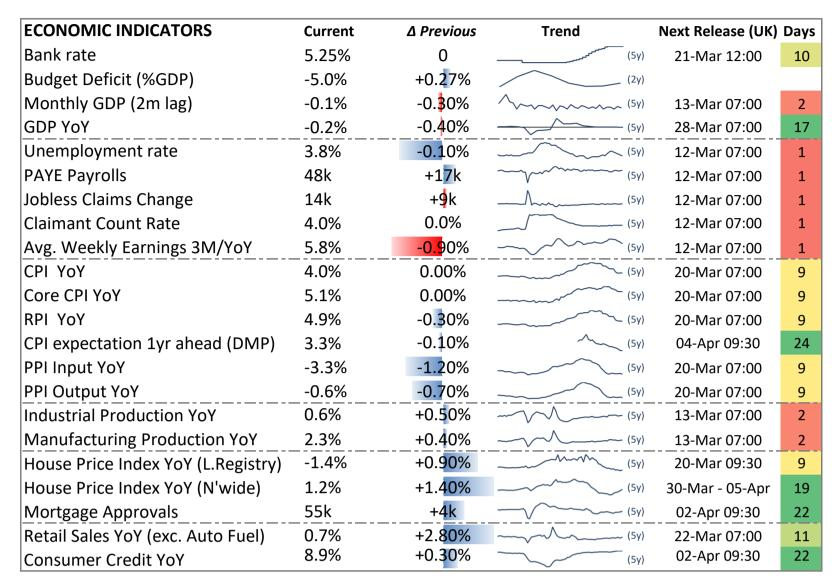
ADM Investor Services International Limited, registered in England No. 2547805, is authorised and regulated by the Financial Conduct Authority [FRN 148474] and is a member of the London Stock Exchange. The information within this publication has been compiled for general purposes only. Although every attempt has been made to ensure the accuracy of the information, ADM Investor Services International Limited (ADMISI) assumes no responsibility for any errors or omissions and will not update it. The views in this publication reflect solely those of the authors and not necessarily those of ADMISI or its affiliated institutions. This publication and information herein should not be considered investment advice nor an offer to sell or an invitation to invest in any products mentioned by ADMISI. © 2024 ADM Investor Services International Limited.

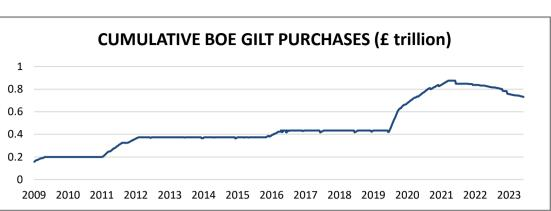
UNITED KINGDOM

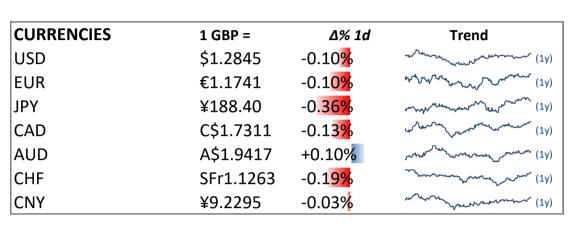
Macro Snapshot

11 March 2024 11:01 London

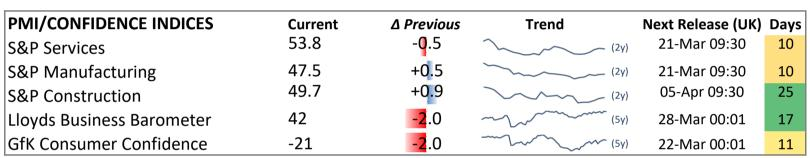




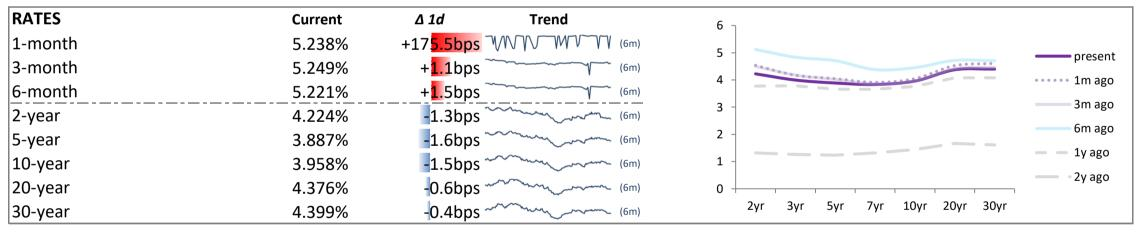




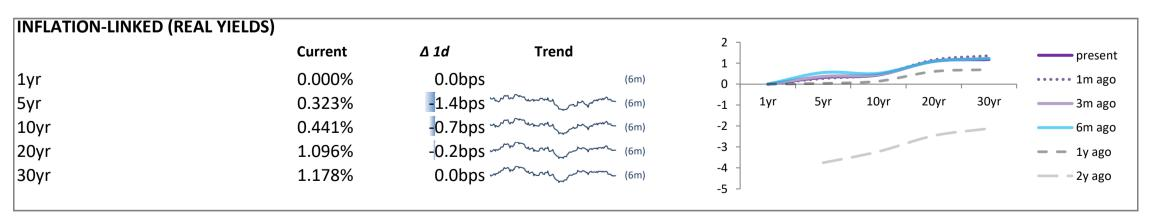
COMMODITIES	Current	Δ% 1d	Trend
Brent Crude	\$82.02	-0.07%	(5y)
UK Natural Gas (thm)	£0.6340	-3.63% _	(5y)



EQUITIES	Current	Δ% 1d	Trend	DivYld	vs. 30yr
FTSE100	7628.8	-0. <mark>40%</mark>	(6m)	4.1%	-0.3%
FTSE250	19533.1	-0.3 <mark>5%</mark>	(6m)	3.5%	-0.9%
FTSE All	4177.68	-0.4 <mark>0%</mark>	(6m)	4.0%	-0.4%



CURVES	Current	Δ 1d Trend	1m low/high	3m low/high	6m low/high
2/10	-27bps	-0.2bps (6m)	-53/-14	-62/-14	-66/-14
2/30	17bps	+1.0bps (6m)	-3/33	-12/34	-33/34
5/10	7bps	+0.1bps	-5/12	-7/13	-21/13
5/30	51bps	+1.3bps (6m)	44/60	41/82	10/82
10/30	44bps	+1.2bps (6m)	40/58	40/69	32/69



BREAKEVENS	Current	Δ 1d	Trend	1m low/high	3m low/high	6m low/high
5yr	3.56%	-0.2bps ²	(6m)	3.47%/3.73%	3.47%/3.74%	3.47%/4.09%
10yr	3.52%	-0.8bps ²	(6m)	3.49%/3.59%	3.44%/3.59%	3.44%/3.89%
30yr	3.20%	-0.4bps ²	(6m)	3.2%/3.28%	3.11%/3.28%	3.11%/3.46%

ADM Investor Services International Limited, registered in England No. 2547805, is authorised and regulated by the Financial Conduct Authority [FRN 148474] and is a member of the London Stock Exchange. The information within this publication has been compiled for general purposes only. Although every attempt has been made to ensure the accuracy of the information, ADM Investor Services International Limited (ADMISI) assumes no responsibility for any errors or omissions and will not update it. The views in this publication reflect solely those of the authors and not necessarily those of ADMISI or its affiliated institutions. This publication and information herein should not be considered investment advice nor an offer to sell or an invitation to invest in any products mentioned by ADMISI. © 2024 ADM Investor Services International Limited.